KILGOUR KIWI Business Credit Fund LP (Class I)

Investment Strategy

KiWi Business Credit Fund (the "Fund") invests in small business loans via fintech. The Fund is managed by Kilgour Williams Capital and aims to generate regular monthly distributions to investors. Leveraging its considerable credit expertise, Kilgour Williams Capital uses proprietary models to guide its selection of loans with the highest return-for-risk and maximizes portfolio diversification to mitigate risk. No single loan represents more than 2% of the portfolio and target duration is less than 18 months. An independent valuation firm conducts a monthly mark-to-market.

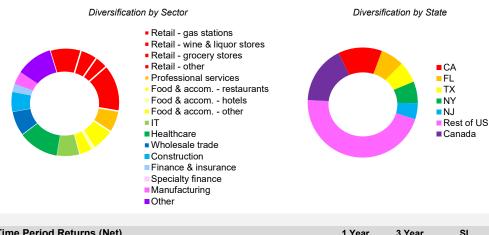
December 2024 Commentary

In 2023 & 2024, the Fund was recognized by the Canadian Hedge Fund Awards as one of the top performing private debt funds. In December 2024, the Fund returned 0.89% bringing the 1-yr return to 11.4% and return since inception to 14.2% (net).

Credit performance remains strong and delinquency levels are in line with historical trends. The Fund has seen significant inflows over the past few months. This caused slight cash drag as we ramp up our purchasing activity. The Fund will use its liquidity facility to pre-warehouse loans in advance of receiving monthly subscriptions. We are seeing excellent deal flow at high expected yields. Asset selection prioritizes diversification and, given the current economic uncertainties, the focus is on cycle-neutral or counter-cyclical industries. We are avoiding sectors with risk exposure to inflated input costs, such as transportation and construction/contracting.

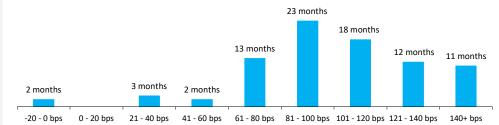
Portfolio Statistics	
AVERAGE LOAN SIZE	\$154,946
WEIGHTED AVG CREDIT SCORE	720
PORTFOLIO DURATION (MONTHS)	13
SHARPE RATIO	2.3

Portfolio Overview





Distribution of Monthly Returns

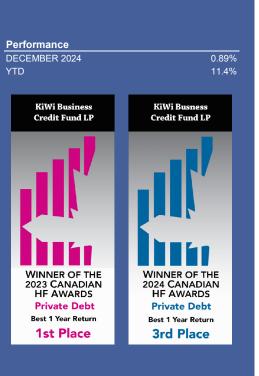


Historical Performance of Class I (USD)⁽¹⁾

	JAN	FEB	MAR	APR	MAY	JUN	JUL	AUG	SEP	ОСТ	NOV	DEC	YTD
2024	1.11%	0.98%	0.90%	0.94%	0.92%	0.75%	0.83%	0.99%	0.77%	0.70%	1.11%	0.89%	11.4%
2023	1.04%	0.70%	1.39%	1.01%	0.84%	1.31%	1.34%	1.52%	1.18%	1.41%	1.27%	1.22%	15.2%
2022	1.27%	1.15%	1.37%	0.96%	0.84%	1.02%	1.13%	1.02%	0.66%	1.33%	0.94%	1.15%	13.6%
2021	n/a	2.30%	1.60%	1.55%	0.89%	1.46%	8.0% ⁽²⁾						

Historical Portfolio Performance (business loans segment of KiWi Private Credit Fund)(1)

	JAN	FEB	MAR	APR	MAY	JUN	JUL	AUG	SEP	ост	NOV	DEC	YTD
2021	1.50%	0.88%	1.13%	0.29%	1.42%	0.83%	0.77%	n/a	n/a	n/a	n/a	n/a	7.0% ⁽²⁾
2020	0.84%	0.29%	0.88%	0.51%	1.72%	-0.13%	0.24%	-0.11%	0.71%	1.10%	0.67%	1.47%	8.5%
2019	1.08%	0.76%	0.85%	0.88%	0.68%	0.85%	0.77%	0.94%	0.84%	0.80%	1.57%	0.50%	11.0%
2018	0.73%	1.01%	1.39%	1.24%	1.13%	1.18%	1.15%	1.22%	0.90%	1.25%	1.08%	0.83%	13.9%
⁽¹⁾ Net of fees & expenses, realized losses, and loan loss provisions. Full year returns assume reinvestment of distributions. ⁽²⁾ Partial year.													



Fund Information	
MANAGEMENT FEE	1.25%
PERFORMANCE FEE	15% (hurdle: 8%)
CLOSING	MONTHLY
REDEMPTION TERMS	MONTHLY
MINIMUM INVESTMENT	\$100,000
MINIMUM INVESTMENT	(registered) \$10,000
STRUCTURE	LIMITED PARTNERSHIP
	MUTUAL FUND TRUST
DISCLOSURE	OFFERING MEMORANDUM

Fundserv Codes

USD-denominated CLASS I: KIL410 CLASS I: KIL610 (for registered accounts)

Service Providers

AUDITOR	KPMG
CUSTODIAN	Inspira Financial
ADMINISTRATOR	SGGG Fund Services
LEGAL	McMillan

Contact Information

KILGOUR WILLIAMS CAPITAL 49 FRONT ST EAST SUITE 400 TORONTO, ON M5E 1B3

SARAH CHENG

HEAD OF IR & BUSINESS DEVELOPMENT

SC@KILGOURWILLIAMS.COM

(416) 843-2144